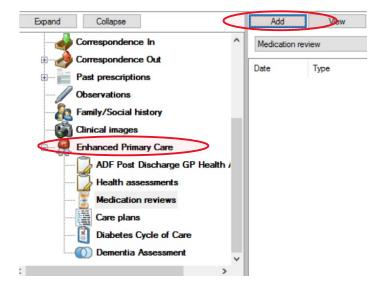


Creating a Medication Management Plan—completing a Home Medicines Review

Best Practice – using the Enhanced Primary Care template

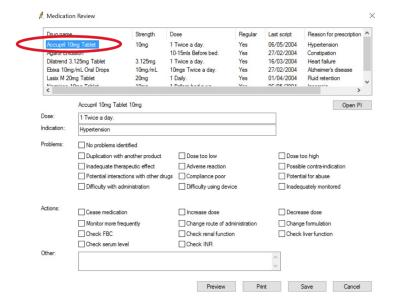
Complete a DMMR–HMR and claim Medicare Item 900 after developing a Medication Management Plan as per MBS requirements. This should follow a discussion with the patient about the DMMR–HMR report.

1. From the patient screen, expand **Enhanced Primary Care**, click **Medication reviews**, then click **Add**.

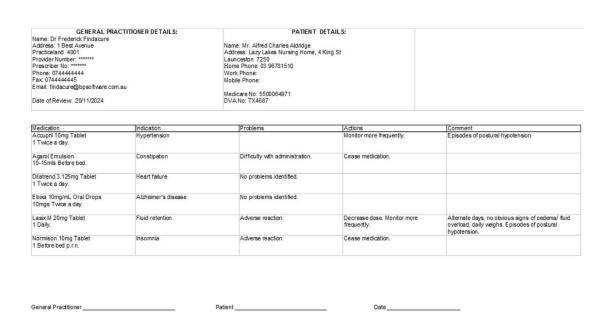


- 2. Refer to the drug problems identified and recommended actions in the Home Medicines Review report.
- 3. Discuss proposed plan of action with the patient. Select each drug one at a time, and complete the fields as required. Click **Save.**





- 4. Click View to review Medication Management Plan.
- 5. Attach an updated and reconciled medication list following the medication review.



- 6. Both parties sign completed documentation.
- 7. Offer a copy of the medication management plan to the patient.
- 8. Send a copy of the medication management plan to the Credentialed Pharmacist and/or Community Pharmacy and other relevant health professionals by chosen secure messaging method.
- 9. Claim MBS Item 900